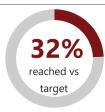


# SOUTHEASTERN REGION MONTHLY SNAPSHOT 2025

As of May



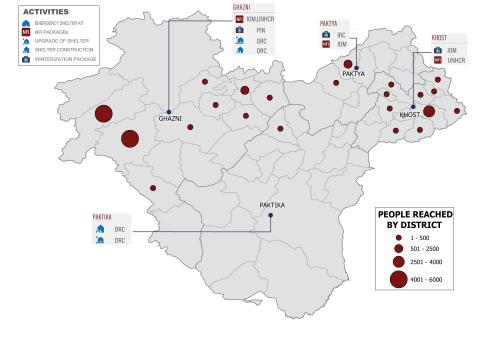
20,543

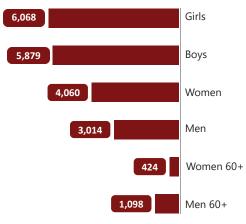
Cumulative people reached from January - May 2025 through Shelter and NFI (against **63,482** targeted)



# AGE & GENDER BREAKDOWN

**51%** of the population reached are women and girls, **58%** are children





Women headed Households: **538** 

**TARGET** 

GAP

#### **BENEFICIARY TYPE**

# **ES-NFI KEY INDICATORS**

# of people receiving basic household items (NFIs) to meet their immediate needs 5,712 18,668 24,380 76.6% # of people receiving emergency shelter assistance, including through cash for rent support 20,645 0 20,645 100% Vulnerable people 19,939 # of people whose shelter was upgraded allowing for safer and dignified living conditions (only for new beneficiaries during this reporting period) 16,673 97% 594 17,277 Natural Disaster 604 # of people receiving standard winterization package including through heaters Affected and fuel, winter clothing, blankets or quilts. 14,142 46,147 77% 60,289 # of people receiving support to construct transitional shelters (only for new beneficiaries during this reporting period) 576 11,039 11,615 95%

## **REPORTING MEMBERS**

DRC IOM IRC PIN

**UNHCR** 

## PEOPLE REACHED PER MONTH

